

CUSTOMIZABLE Optotec NGB Boxes Splice Only and Patch&Splice



NGB line, designed with simple and innovative design, meets both PON FTTH needs. Reliable and able to match the highest international quality standard (IEC 61753) in order to operate in C (controlled) – G (outside) – A (aerial) categories.

Suitable both for internal (buildings, technical rooms...) and external application (wall, pole, cabinet, pedestal...), they can be used in dust and water presence.

Thanks to the broad selection of accessories, the NGB boxes can manage different types of cables and fibers (G652 and G657) and they come with two different configuration: Splice and Patch&Splice

With the SAMX modules it is possible to have different splice capacity, for both Mechanical Crimp and Heath-Shrinkable splice protection.

NGB series also is featured by a variety of lock security systems against accidental or unauthorized openings.

APPLICATIONS

- Access network subscriber termination
- Optical distribution premises box
- TLC FTTH PON networks

KEY FEATURES AND BENEFITS

- Reliable
- Multifunctional splice or patch&splice
- Compact highest performance in minimum space
- Simple installation
- Flexible various customization

INSTALLATIONS

- Wall
- Poles

DIMENSIONS, COMPONENTS AND CONFIGURATIONS

DIMENSIONS

NGB SIZE 1
Width 156 mm
Height 255 mm
Depth 110 mm
NGB SIZE 2

Width 216 mm Height 325 mm Depth 125 mm





COMPONENTS

NGB BASIC ITEMS
1 Base 1
1 Cover 2
1 Cover gasket 3
2 Latch assembly 4
1 Laser beam label 25mm 5
4 Screw Anchor Fisher 6
2 Cover Stopper 🕖
2 Screw 3,5x13 8
UNI 6955 ISO 7050 INOX

ON REQUEST

Lock system Anti-burglary system (available only for NGB size 2)



CONFIGURATIONS



The information given herein, including drawings, illustrations and schematics are intended for illustration purposes only and is believed to be reliable. However, STL makes no warranties to its accuracy or completeness and disclaims any liability in connection with its use. STL obligations shall be only set forth in STL standard terms and conditions of the sale and in no case, STL be liable for any incidental, indirect or consequential damages arising out of sale, resale, use or misuse of the product.

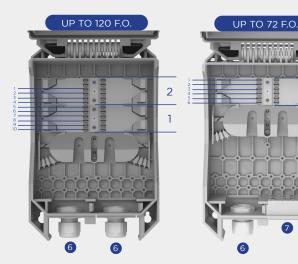
SPLICE ONLY

S

SIZE 1


FIBER SPLICE PROTECTION

Mechanical Crimp (12 per HD tray)	UP TO 120 F.O.	UP TO 72 F.O.
2 Heat-Shrinkable (12 per HD tray)	UP TO 72 F.O.	
SPLICE MODULE SAMX HD6		
4 HD tray	UP TO 10 PCS.	UP TO 6 PCS.
5 WAPX base for 6 HD tray	1	
CABLES SEALING		
6 NGBKIT PG	IN/OUT	IN
7 NGBKIT MCS	NO	OUT



FIBER SPLICE PROTECTION

	Mechanical Crimp (12+12 per HD)	NO	NO
3	Heat-Shrinkable (12+12 per HD tray)	up to 168 f.o.	UP TO 96 F.O.
SP	LICE MODULE SAMX HD4		
4	HD tray	UP TO 7 PCS.	UP TO 4 PCS.
6	WAPX base for 4 HD tray	UP TO 2 PCS.	1
CA	BLES SEALING		
6	NGBKIT PG	IN/OUT	IN
7	NGBKIT MCS	NO	OUT



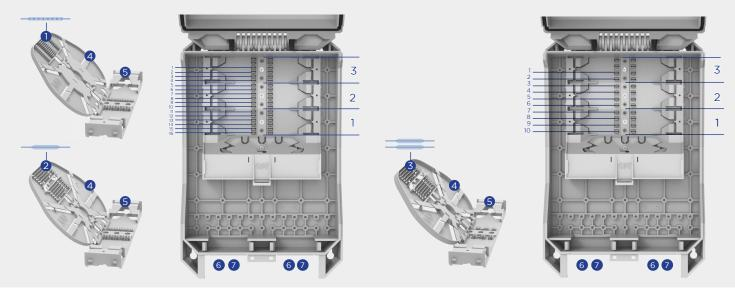
SIZE 2

FIBER SPLICE PROTECTION

1 Mechanical Crimp (12 per HD tray)	UP TO 192 FIBRES
2 Heat-Shrinkable (12 per HD tray)	UP TO 192 FIBRES
SPLICE MODULE SAMX HD6	
4 HD tray	UP TO 16 PCS
5 WAPX base for 6 HD tray	UP TO 3 PCS.
CABLES SEALING	
6 NGBKIT PG	IN/OUT
NGBKIT MCS	IN/OUT

FIBER SPLICE PROTECTION

	Mechanical Crimp (12+12 per HD)	NO
3	Heat-Shrinkable (12+12 per HD tray)	UP TO 240 FIBRES
SP	LICE MODULE SAMX HD4	
4	HD tray	UP TO 10 PCS
6	WAPX base for 4 HD tray	UP TO 3 PCS.
CA	BLES SEALING	
6	NGBKIT PG	IN/OUT
0	NGBKIT MCS	IN/OUT



1

The information given herein, including drawings, illustrations and schematics are intended for illustration purposes only and is believed to be reliable. However, STL makes no warranties to its accuracy or completeness and disclaims any liability in connection with its use. STL obligations shall be only set forth in STL standard terms and conditions of the sale and in no case, STL be liable for any incidental, indirect or consequential damages arising out of sale, resale, use or misuse of the product.

Users of STL products should make their own evaluation to determine the suitability of such each product for the specific application.

STLOPT-DS-2023-01-NGB S-NGB SL-NGB PS-ENG

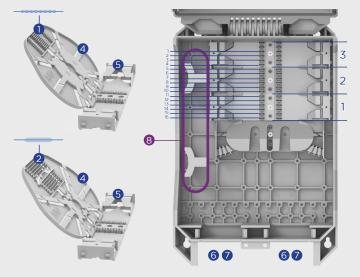
www.stl.tech

SL

SIZE 2

FIBER SPLICE PROTECTION


 Mechanical Crimp (12 per HD tray) 	UP TO 192 FIBRES
2 Heat-Shrinkable (12 per HD tray)	UP TO 192 FIBRES
SPLICE MODULE SAMX HD6	
4 HD tray	UP TO 16 PCS.
5 WAPX base for 6 HD tray	UP TO 3 PCS
CABLES SEALING	
6 NGBKIT PG	IN/OUT
NGBKIT MCS	IN/OUT
B LOOP SPACE	YES



GUIDE TO SPLICE TO UNDERSTAND OPTOTEC'S MODULES CONCEPT

SERIES	
TRAY TYPE	
TOTAL NUMBER OF TRAYS	
TOTAL SPLICES NUMBER PER TRAY	
HOLDER TYPE:	
C = Mechanical Crimp splice*	
H = Heath-Shrinkable splice**	

*HOLDER TYPE C



HOLDER type C is used with Mechanical Splice protection.



HOLDER type H is used with heath-shrinkable splice protection. Some HD trays with HOLDER type H can arrange up to 3 splice layers.

SAMX HD 4 - 12 C

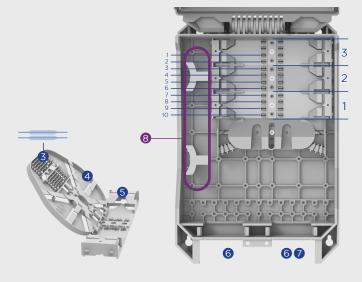
MECHANICAL CRIMP SPLICE -

MODULE TYPE SAMX	TRAY PER PACK	SPLICES PER TRAY	TOTAL NUM. SPLICES PER MODULE
HD4-12C	4	12C	48
HD6-12C	6	12C	72

SPLICE ONLY PLUS LOOP SPACE

FIBER SPLICE PROTECTION

	Mechanical Crimp (12+12 per HD)	NO
3	Heat-Shrinkable (12+12 per HD tray)	UP TO 240 FIBRES
SP	LICE MODULE SAMX HD4	
4	HD tray	UP TO 10 PCS.
6	WAPX base for 4 HD tray	UP TO 3 PCS
CA	BLES SEALING	
6	NGBKIT PG	OUT
0	NGBKIT MCS	IN/OUT
8	LOOP SPACE	YES



HEAT-SHRINKABLE SPLICE -----

MODULE TYPE SAMX	TRAY PER PACK	SPLICES PER TRAY	TOTAL No. SPLICES PER MODULE
HD6-8H	6	8H	48
HD6-12H	6	12H	72
HD3-24H	3	splices per tray arranged on 3 LAYERS (8+8+8) E total. 24H	72
HD4-12H	4	splicesper tray arranged on 2 LAYERS (6+6) total. 12H	48
HD4-24H	4	splicesper tray arranged on 2 LAYERS (12+12) total. 24H	96

The information given herein, including drawings, illustrations and schematics are intended for illustration purposes only and is believed to be reliable. However, STL makes no warranties to its accuracy or completeness and disclaims any liability in connection with its use. STL obligations shall be only set forth in STL standard terms and conditions of the sale and in no case, STL be liable for any incidental, indirect or consequential damages arising out of sale, resale, use or misuse of the product.

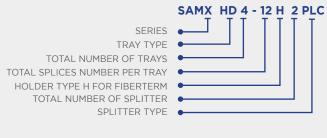
Users of STL products should make their own evaluation to determine the suitability of such each product for the specific application.

STLOPT-DS-2023-01-NGB S-NGB SL-NGB PS-ENG

www.stl.tech

GUIDE TO SPLICE WITH PLC SPLITTER

TO UNDERSTAND OPTOTEC'S MODULES CONCEPT



HEAT-SHRINKABLE SPLICE AND PLC SPLITTER



HEAT-SHRINKABLE SPLICE AND PLC SPLITTER						
MODULE TYPE SAMX	TRAY PER PACK	SPLICES PER TRAY	TOTAL NUM. PLC PER MODULE	HELD SPLITTER SIZES	TOTAL NUM. SPLICES PER MODULE	
HD3-18H-1PLC	3	3 LAYERS (6+6+6) total 18H	3	4x7x50 mm	54	
HD1-18H-1PLC	1	3 LAYERS (6+6+6) total 18H	1	4x7x50 mm	18	
HD4-12H-2PLC	4	2 LAYERS (6+6) total 12H	8	4x7x50 mm and 4x4x40mm	48	
HD1-12C-2PLC	1	1 LAYER (6+6) total 12C	2	4x7x50 mm	12	
HD3-12C-2PLC	3	1 LAYER (6+6) total 12C	6	4x7x50 mm	36	

COMPATIBLE BARE FIBRE SPLITTER SIZES

4x4x40 mm (typ. n:2, n:4, n:8)



7x4x50 mm (typ. n:16 and n:32)



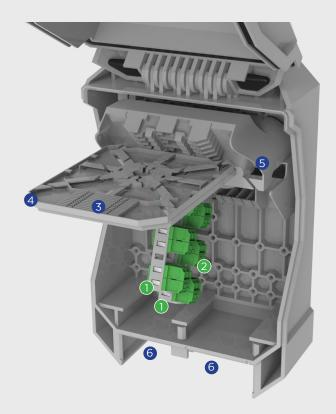
The information given herein, including drawings, illustrations and schematics are intended for illustration purposes only and is believed to be reliable. However, STL makes no warranties to its accuracy or completeness and disclaims any liability in connection with its use. STL obligations shall be only set forth in STL standard terms and conditions of the sale and in no case, STL be liable for any incidental, indirect or consequential damages arising out of sale, resale, use or misuse of the product.

PS

SIZE 1

PATCH SIDE		
FINGER (PP8SC)	UP TO 2	
ADAPTERS	2	
SC and E2000	UP TO 16	
LC	UP TO 24	

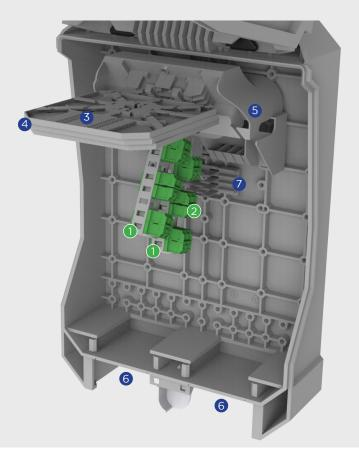
SPLICE SIDE				
FIBER SPLICE PROTECTION		3		
Mechanical Crimp (12 per RHD tray)	UP TO 72 FIBRES			
Heat-Shrinkable (12 per RHD tray)	UP TO 72 FIBRES			
SPLICE TRAY		4		
RHD single tray type	UP TO 6 PCS.			
MAIN-PLATE	1 PCS.	5		
CABLES SEALING		6		
NGBKIT PG	IN/OUT			
NGBKIT MCS	IN/OUT			
SPLITTER SLOT	NO			



SIZE 2

PATCH SIDE		
FINGER (PP8SC)	UP TO $\overline{3}$ without splitter slot	0
ADAPTERS		2
SC and E2000	UP ТО 24	
LC	ир то 36	

SPLICE SIDE			
FIBER SPLICE PROTECTION	3		
Mechanical Crimp (12 per RHD tray)	UP TO 72 FIBRES		
Heat-Shrinkable (12 per RHD tray)	up to 72 fibres		
SPLICE TRAY	4		
RHD single tray type	UP TO 6 PCS.		
MAIN-PLATE	1 PCS. 5		
CABLES SEALING	6		
NGBKIT PG	IN/OUT		
NGBKIT MCS	IN/OUT		
SPLITTER* SLOT *use spliters type 1x4, 1x8 or 1x16	4 UNITS () UP TO 36 FIBRES		



The information given herein, including drawings, illustrations and schematics are intended for illustration purposes only and is believed to be reliable. However, STL makes no warranties to its accuracy or completeness and disclaims any liability in connection with its use. STL obligations shall be only set forth in STL standard terms and conditions of the sale and in no case, STL be liable for any incidental, indirect or consequential damages arising out of sale, resale, use or misuse of the product.

Users of STL products should make their own evaluation to determine the suitability of such each product for the specific application.

PATCH AND SPLICE

STLOPT-DS-2023-01-NGB S-NGB SL-NGB PS-ENG

GUIDE TO PATCH AND SPLICE

ADAPTERS

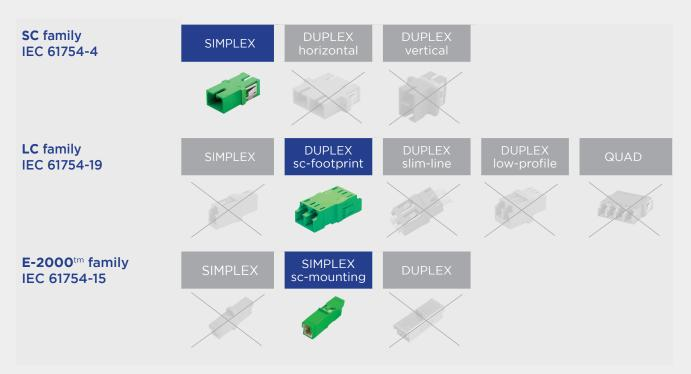
The importance to be small

Optotec propose SC and LC duplex SC - footprint adapters with the the lowest profile height (14.8 mm) in the industry. They include metal spring panel-mount clips that enable more compact stacking and fast installation time. They provide 30% space saving versus previous industry standard versions.

A matter of quality

Optotec adapters design, material and manufacturing process assure long life and high repeatability of optical performances even for different brand connectors mating.

Each style of Optotec adapter can be mounted on patch panels through flange holes by screw fixing of the housing or by retention springs.




PLC Splitters

SPLITTER COMPATIBLE WITH NGB 2

PATCH AND SPLICE

7x4x60 mm	1x4
7x4x60 mm	1x8
4x12x60 mm	1x16



The information given herein, including drawings, illustrations and schematics are intended for illustration purposes only and is believed to be reliable. However, STL makes no warranties to its accuracy or completeness and disclaims any liability in connection with its use. STL obligations shall be only set forth in STL standard terms and conditions of the sale and in no case, STL be liable for any incidental, indirect or consequential damages arising out of sale, resale, use or misuse of the product.

GUIDE SEAL

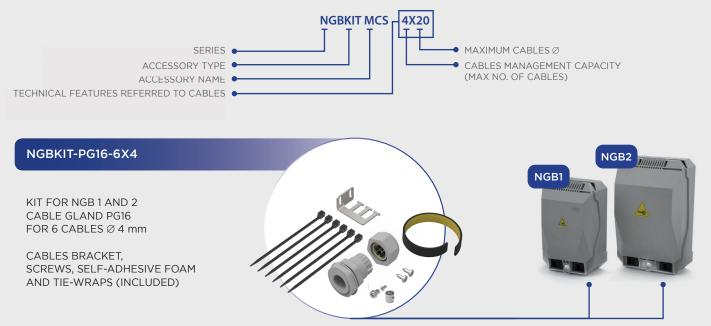
NGBKIT TO MULTIPLE SEAL FOR MANY CABLES

NGBKIT allows the management of many cables both in entrance and in exit inside the boxes belonging to the FOCUS NGB series.

NGBKIT PG NXN are multiple cable glands, whereas the FOCUS MCS NXN are silicone rubber gaskets designed by Optotec.

Depending on the specific needs, every NGBKIT could be suited to all the boxes.


TO UNDERSTAND NGBKIT TO MULTIPLE SEAL



NGBKIT-PG29-4X9

KIT FOR NGB 1 AND 2 CABLE GLAND PG29 FOR 4 CABLES FROM Ø 8.5 mm to Ø 9.5 mm

CABLES BRACKET, SCREWS, SELF-ADHESIVE FOAM AND TIE-WRAPS (INCLUDED)





NGBKIT-PG29-2X12 KIT FOR NGB 1 AND 2 CABLE GLAND PG29 FOR 2 CABLES FROM Ø 9 mm TO Ø 12 mm CABLES BRACKET, SCREWS, SELF-ADHESIVE FOAM AND TIE-WRAPS (INCLUDED)

The information given herein, including drawings, illustrations and schematics are intended for illustration purposes only and is believed to be reliable. However, STL makes no warranties to its accuracy or completeness and disclaims any liability in connection with its use. STL obligations shall be only set forth in STL standard terms and conditions of the sale and in no case, STL be liable for any incidental, indirect or consequential damages arising out of sale, resale, use or misuse of the product.

GUIDE SEAL

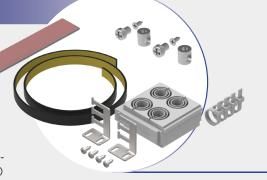
NGBKIT DEVICES FOR MICROCABLES AND PATCHCORDS COLD SEALING

NGBKIT-MCS-4X20

KIT FOR UNCUT CABLE

KIT FOR NGB 1 AND 2 BOXES MULTIPLE CABLE SEAL GASKET MADE OF SILICON RUBBER FOR 4 CABLES OR 2 UNCUT CABLES Ø 20 mm

CABLES BRACKET, SCREWS, SELF-ADHE-SIVE FOAM AND TIE-WRAPS (INCLUDED)





NGBKIT-MCS-12X10

KIT FOR NGB 1 AND 2 BOXES MULTIPLE CABLE SEAL GASKET MADE OF SILICONE RUBBER FOR 12 CABLES Ø 10 mm


CABLES BRACKET, SCREWS, SELF-ADHESIVE FOAM AND TIE-WRAPS (INCLUDED)



NGBKIT-MCS-24X6

KIT FOR NGB 1 AND 2 BOXES MULTIPLE CABLE SEAL GASKET MADE OF SILICONE RUBBER FOR 24 CABLES Ø 6 mm

CABLES BRACKET, SCREWS, SELF-ADHESIVE FOAM AND TIE-WRAPS (INCLUDED)



NGBKIT-MCS-PATCHCORD BLOCK

KIT FOR NGB 1 AND 2 GASKET OF POLYURETHANE FOAM BLOCK 48 CABLES CAPACITY

CABLES BRACKET, SCREWS, SELF-ADHESIVE FOAM AND TIE-WRAPS (INCLUDED)



The information given herein, including drawings, illustrations and schematics are intended for illustration purposes only and is believed to be reliable. However, STL makes no warranties to its accuracy or completeness and disclaims any liability in connection with its use. STL obligations shall be only set forth in STL standard terms and conditions of the sale and in no case, STL be liable for any incidental, indirect or consequential damages arising out of sale, resale, use or misuse of the product.

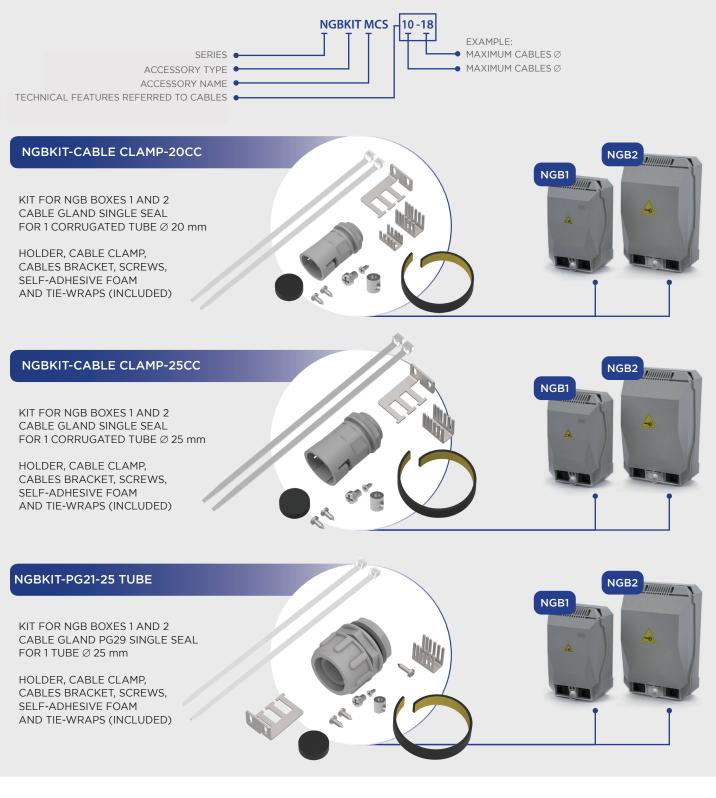
GUIDE SEAL

NGBKIT TO SINGLE SEAL FOR TUBE

NGBKIT is a single cable glands that Optotec suggests to pair with all boxes of NGB series. Those KITS allow to manage both the entrance and the exit of the cable and the corrugated tube too. NGBKIT PG N-N TUBE and NGBKIT CABLE CLAMP are suitable for tube management, whereas NGBKIT PG N-N are designed for cables.

According to specific needs, it's possible to pair the NGBKIT to the NGB box.

TO UNDERSTAND NGBKIT TO SINGLE SEAL



The information given herein, including drawings, illustrations and schematics are intended for illustration purposes only and is believed to be reliable. However, STL makes no warranties to its accuracy or completeness and disclaims any liability in connection with its use. STL obligations shall be only set forth in STL standard terms and conditions of the sale and in no case, STL be liable for any incidental, indirect or consequential damages arising out of sale, resale, use or misuse of the product.

GUIDE SEAL NGBKIT TO SINGLE SEAL FOR CABLE







NGBKIT-PG29-18-25 KIT FOR NGB BOXES SIZE 2 CABLE GLAND PG29 SINGLE SEAL FOR 1 CABLE Ø 18-25 mm CABLES BRACKET, SCREWS, SELF-ADHESIVE FOAM AND TIE-WRAPS (INCLUDED)

The information given herein, including drawings, illustrations and schematics are intended for illustration purposes only and is believed to be reliable. However, STL makes no warranties to its accuracy or completeness and disclaims any liability in connection with its use. STL obligations shall be only set forth in STL standard terms and conditions of the sale and in no case, STL be liable for any incidental, indirect or consequential damages arising out of sale, resale, use or misuse of the product.