

Optotec CODC2 Compact splice closures

Compact CODC2 closures is a family of watertight IP68 (IEC 529) enclosures suitable for traditional cables and micro-cables, both G652 and G657 fibers.

Their flat design and compact dimensions make them suitable for installation in tight manholes and handholes, as well for network deployment on poles.

The CODC2 closures share all the SAMX cassettes module and sealing kits with the ODC2 closure family, allowing a simple, intelligent management of our customers' stocks.

A STACK is used inside to fix SAMX splicing modules on one side only. The other side is used to store the midspan looped modules. The closures are equipped with a locking system consisting of a CLAMP and a specific O-ring which guarantees the seal.

All Optotec closures have an RFID system and QR code installation instructions.

APPLICATIONS

- Butt-end closures for trunk, branch and pot-head joints
- Underground networks
- Aerial networks: on pole

INSTALLATIONS

- Handholes, manholes and chambers
- Poles
- Pot-head

KEY FEATURES AND BENEFITS

- High quality thermoplastic material watertight
- BASE and DOME (IP68, IEC 529) with clamp and O-ring closing system
- Management capability of various types of tube cables, slotted core and ribbon
- Equipped with a clamp system to seal the BASE to the DOME
- Dedicated area for midspan cable modules (loop cable)
- Internal STACK can be configurable with SAMX HD modules according to splice needs
- BASE is suitable for both the heat-shrinking sealing kit and cold sealing kit



COMPONENTS AND CONFIGURATIONS

DIMENSIONS WITH

DOME A HEIGHT 380 mm WIDTH 240 mm DEPTH 138 mm

DOME B HEIGHT 450 mm WIDTH 240 mm DEPTH 138 mm

Clamp




DIMENSIONS WIDTH 287 mm DEPTH 155 mm




CONFIGURATIONS WITH WAPX

CODC2X AB



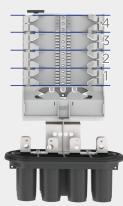
5 WAPX






3 WAPX

CODC2 AA



4 WAPX

CODC2 AB



6 WAPX

PACKAGING

PRODUCT NAME	PACKAGING TYPE		GROSS WEIGHT		
		WIDTH	DEPTH	HEIGHT	(KG.)
CODC2X-AA	Carton Box	300	170	400	~2.5
CODC2X-AB	Carton Box	300	170	470	~3
CODC2-AA	Carton Box	300	170	400	~2.5
CODC2-AB	Carton Box	300	170	470	~3

The information given herein, including the drawings, illustrations and schematics are intended for illustration purposes only and is believed reliable. However, STL makes no warranties to its accuracy or completeness and disclaims any liability in connection with its use. The obligations of STL shall be only set forth in STL's standard terms and conditions of sale and in no case shall STL be liable for any incidental, indirect or consequential damages arising from the sale, resale, use or misuse of the product.

Users of STL products should make their own evaluation to determine the suitability of each product for the specific application.


STLOPT-DS-2022-10-CODC2_ENG>ENG

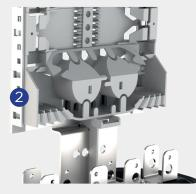
www.stl.tech

... AND MANY MORE FEATURES!

- 1 CODC2X: very large storage area for cable module entries and inversion. Suitable for managing a large amount of modules and cables (distribution closures)
- 2 CODC2: incressed splice capacity suitable for high count fiber cable modules and TRUNK joints.
- 3 Ample storage area for midspan teeder tubes on the back of the stack

4 Simple Velcro belt makes the tubes easy to store, speeds up installation and protects the installer's work








6 RFID NFC tag for data storage, readable even when the closure is closed. Write/ read with free apps available on iOS and Android

6 Impossible to lose QR code installation instructions upgradable remotely, ecofriendly







Lockable clamp for more security in the field



The information given herein, including the drawings, illustrations and schematics are intended for illustration purposes only and is believed reliable. However, STL makes no warranties to its accuracy or completeness and disclaims any liability in connection with its use. The obligations of STL shall be only set forth in STL's standard terms and conditions of sale and in no case shall STL be liable for any incidental, indirect or consequential damages arising from the sale, resale, use or misuse of the product.

Users of STL products should make their own evaluation to determine the suitability of each product for the specific application.

GUIDE TO SPLICE

TECHNICAL FEATURES

- Loop-Back ability: Yes
- Material: ABS-PC
- Flammability Rating: UL-94 VO
- Colour*: RAL 7035

*other colours available upon request

FIBERTERM SPLICE

MODULE TYPE SAMX	TRAY PER PACK	SPLICES PER TRAY	TOTAL NUM. SPLICES PER MODULE
HD6-8H	6	8H	48
HD6-12H	6	12H	72

FIBERTERM SPLICE-ARRANGED ON 3 LAYERS

MODULE TYPE SAMX	TRAY PER PACK	SPLICES PER TRAY ARRANGED ON LAYERS	TOTAL NUM. SPLICES PER MODULE
HD3-24H	3	3 LAYERS (8+8+8) total. 24H	72

APPLICATION

- Fiber management inside OPTOTEC products
- Hold and protect the splice

FIBERCLIP SPLICE

MODULE TYPE SAMX	TRAY PER PACK	SPLICES PER TRAY	TOTAL NUM. SPLICES PER MODULE
HD4-12C	4	12C	48
HD6-12C	6	12C	72

FIBERTERM SPLICE-ARRANGED ON 2 LAYERS

MODULE TYPE SAMX	TRAY PER PACK	SPLICES PER TRAY ARRANGED ON LAYERS	TOTAL NUM. SPLICES PER MODULE
HD4-12H	4	2 LAYERS (6+6) total. 12H	48
HD4-24H	4	2 LAYERS (12+12) total. 24H	96

The information given herein, including the drawings, illustrations and schematics are intended for illustration purposes only and is believed reliable. However, STL makes no warranties to its accuracy or completeness and disclaims any liability in connection with its use. The obligations of STL shall be only set forth in STL's standard terms and conditions of sale and in no case shall STL be liable for any incidental, indirect or consequential damages arising from the sale, resale, use or misuse of the product.

Users of STL products should make their own evaluation to determine the suitability of each product for the specific application.

GUIDE TO SPLICE

FIBERTERM SPLICE AND PLC SPLITTER

MODULE TYPE SAMX	TRAY PER PACK	SPLICES PER TRAY	TOTAL NUM. PLC PER MODULE	HELD SPLITTER SIZES	TOTAL NUM. SPLICES PER MODULE
HD3-18H-1PLC	3	3 LAYERS (6+6+6) total 18H	3	4x7x50 mm	54
HD1-18H-1PLC	1	3 LAYERS (6+6+6) total 18H	1	4x7x50 mm	18
HD4-12H-2PLC	4	2 LAYERS (6+6) total 12H	8	4x7x50 mm and 4x4x40mm	48
HD1-12C-2PLC	1	1 LAYER (6+6) total 12C	2	4x7x50 mm	12
HD3-12C-2PLC	3	1 LAYER (6+6) total 12C	6	4x7x50 mm	36

COMPATIBLE BARE FIBER SPLITTER SIZES

4x4x40 mm (type n:2, n:4, n:8)



7x4x50 mm (type n:16 and n:32)



The information given herein, including the drawings, illustrations and schematics are intended for illustration purposes only and is believed reliable. However, STL makes no warranties to its accuracy or completeness and disclaims any liability in connection with its use. The obligations of STL shall be only set forth in STL's standard terms and conditions of sale and in no case shall STL be liable for any incidental, indirect or consequential damages arising from the sale, resale, use or misuse of the product.

Users of STL products should make their own evaluation to determine the suitability of each product for the specific application.

GUIDE TO COLD SEALING CCSO-CCSR ODCKIT

		CABLE MANAGE	USE ON BASE	
KIT CODE AND PICTURE	SEALING TYPE	MAX CABLES No.	CABLE TYPE AND RANGE MIN-MAX	ΤΥΡΕ Α
ODCKIT-CCSO-2x20	OVAL COLD SEALING	2	● 10 - 20 mm	✓ 1 KIT maximum
DDCKIT-CCSO-2x14	OVAL COLD SEALING	2	1 0 - 14 mm	✓ 1 KIT maximum
DDCKIT-CCSO-4x10	OVAL COLD SEALING	4	• 5 - 10 mm	✓ 1 KIT maximum
DDCKIT-CCSR-1x20	ROUND COLD SEALING	1	● 12 - 20 mm	✓ 6 KIT maximum
DDCKIT-CCSR-1x14	ROUND COLD SEALING	1	• 10 - 14 mm	✓ 6 KIT maximum
DDCKIT-CCSR-2x12	ROUND COLD SEALING	2	8 - 12 mm	✓ 6 KIT maximum
DDCKIT-CCSR-4x10	ROUND COLD SEALING	4	7 - 10 mm	6 KIT maximum
DDCKIT-CCSR-6x8.6	ROUND COLD SEALING QUICK-LOCK	6	• 7 - 8.6 mm	6 KIT maximum
DDCKIT-CCSR-6x8	ROUND COLD SEALING	6	● 6 - 8 mm	✓ 6 KIT maximum
DDCKIT-CCSR-8x6	ROUND COLD SEALING	8	● 4-6.4 mm	✓ 6 KIT maximum
DDCKIT-CCSR-8x4	ROUND COLD SEALING	8	3 - 5.5 mm	✓ 6 KIT maximum
DDCKIT-CCSR-16x3	ROUND COLD SEALING	16	• 0-3 mm	✓ 6 KIT maximum
DDCKIT-CCSR-4XR95	ROUND COLD SEALING	4	8.5-7 mm 5-4 mm	✓ 6 KIT maximum

The information given herein, including the drawings, illustrations and schematics are intended for illustration purposes only and is believed reliable. However, STL makes no warranties to its accuracy or completeness and disclaims any liability in connection with its use. The obligations of STL shall be only set forth in STL's standard terms and conditions of sale and in no case shall STL be liable for any incidental, indirect or consequential damages arising from the sale, resale, use or misuse of the product.

Users of STL products should make their own evaluation to determine the suitability of each product for the specific application.

GUIDE TO HEAT-SHRINK SEALINGS ODCKIT

		CABLE MANAGEMENT CAPACITY		USE ON BASE
KIT CODE AND IMAGE	XIT CODE SEALING ND IMAGE TYPE		CABLE Ø RANGE MIN-MAX	TYPE A
ODCKIT-OVAL PORT SEAL LT	HEAT-SHRINK OVAL SEALING	2	14 ~ 25mm	√ 1 KIT MAXIMUM
ODCKIT-ROUND PORT A SEAL LT	HEAT-SHRINK ROUND SEALING	1	14 ~ 28mm	√ 6 KITS MAXIMUM
ODCKIT-ROUND PORT SEAL LT	HEAT-SHRINK ROUND SEALING	1	8 ~ 28mm	✓ 6 KITS MAXIMUM
ODCKIT-DROP WITH ONE MORE CABLE ENTRY	HEAT-SHRINK SEALING AND SECOND CABLE CONFIGURATION ROUND A	1 (2)	6 ~ 14mm	✓ 6 KITS MAXIMUM
ODCKIT-2° ADDED DROP CABLE	HEAT-SHRINK SEALING AND SECOND CABLE CONFIGURATION ROUND A	1	6 ~ 14mm	✓ 6 KITS MAXIMUM
ODCKIT-TAP	ARMOURED CABLES GROUND FEED-THROUGH			~
ODCKIT-OPS-CC	OVAL HEAT-SHRINK SEALING FOR SLOTTED CORE CABLES			✓
ODCKIT-RPS-CC	ROUND HEAT-SHRINK SEALING FOR SLOTTED CORE CABLES			~

The information given herein, including the drawings, illustrations and schematics are intended for illustration purposes only and is believed reliable. However, STL makes no warranties to its accuracy or completeness and disclaims any liability in connection with its use. The obligations of STL shall be only set forth in STL's standard terms and conditions of sale and in no case shall STL be liable for any incidental, indirect or consequential damages arising from the sale, resale, use or misuse of the product.

Users of STL products should make their own evaluation to determine the suitability of each product for the specific application.

GUIDE TO MOUNTING BRACKETS AND CABLE STORAGE ODCKIT

KIT CODE AND IMAGE	KIT FEATURES
CODCKIT-WMB	COMPACT WALL MOUNTING BRACKET
ODCKIT-PMK	POLE MOUNTING KIT This kit fixes ODCKIT-WMB [not included] to poles (pole diameter from 200mm to 100mm)
CODCKIT-CFP	CABLE FIXING PLATE External extra fixing for tubes or heavy duty cables (1x with base A or 2x with base C) (1x ON CODCKIT-WMB)
CODCKIT-WMB TT	CODCKIT-WMB FOR POWER LINE TRELLIS
MB-CODC2KIT	MOUNTING BRACKET FOR MOBRA ARM Suitable for installation on standard MOBRA Arms
POLE MOUNTING SLACK STORAGE TYPE 01	POLE COMPACT SLACK STORAGE FOR CABLES STORAGE AREA A=20mm B=38mm
POLE MOUNTING SLACK STORAGE TYPE 02	POLE SLACK STORAGE FOR CABLES STORAGE AREA A= 105mm B= 100mm
CODCKIT-SGBP	SHOT GUN BLASTER PROTECTION FOR CODC2 CLOSURES

The information given herein, including the drawings, illustrations and schematics are intended for illustration purposes only and is believed reliable. However, STL makes no warranties to its accuracy or completeness and disclaims any liability in connection with its use. The obligations of STL shall be only set forth in STL's standard terms and conditions of sale and in no case shall STL be liable for any incidental, indirect or consequential damages arising from the sale, resale, use or misuse of the product.

Users of STL products should make their own evaluation to determine the suitability of each product for the specific application.